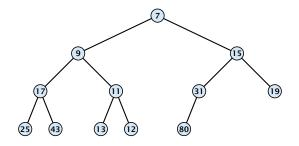




▲ 個 ▶ ▲ 월 ▶ ▲ 월 ▶ 310/612

Nearly complete binary tree; only the last level is not full, and this one is filled from left to right.

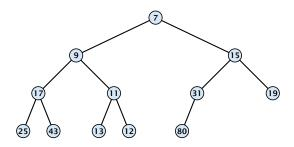




8.1 Binary Heaps

▲ □ ▶ ▲ ■ ▶ ▲ ■ ▶ 310/612

- Nearly complete binary tree; only the last level is not full, and this one is filled from left to right.
- Heap property: A node's key is not larger than the key of one of its children.





- **minimum():** return the root-element. Time O(1).
- is-empty(): check whether root-pointer is null. Time $\mathcal{O}(1)$.



- **minimum():** return the root-element. Time $\mathcal{O}(1)$.
- is-empty(): check whether root-pointer is null. Time O(1).



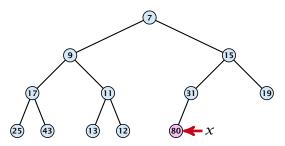
- **minimum():** return the root-element. Time $\mathcal{O}(1)$.
- **is-empty():** check whether root-pointer is null. Time $\mathcal{O}(1)$.



Maintain a pointer to the last element *x*.

► We can compute the predecessor of x (last element when x is deleted) in time O(log n).

go up until the last edge used was a right edge. go left; go right until you reach a leaf if you hit the root on the way up, go to the rightmost element





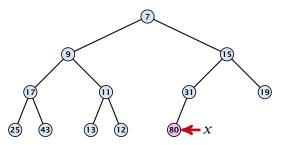
8.1 Binary Heaps

《聞》《圖》《圖》 312/612

Maintain a pointer to the last element *x*.

► We can compute the predecessor of x (last element when x is deleted) in time O(log n).

go up until the last edge used was a right edge. go left; go right until you reach a leaf if you hit the root on the way up, go to the rightmost element



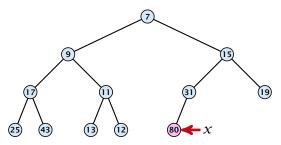


Maintain a pointer to the last element *x*.

► We can compute the predecessor of x (last element when x is deleted) in time O(log n).

go up until the last edge used was a right edge. go left; go right until you reach a leaf

if you hit the root on the way up, go to the rightmost element



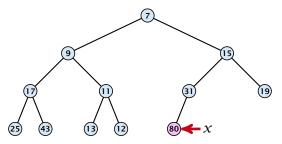


Maintain a pointer to the last element *x*.

► We can compute the predecessor of x (last element when x is deleted) in time O(log n).

go up until the last edge used was a right edge. go left; go right until you reach a leaf

if you hit the root on the way up, go to the rightmost element



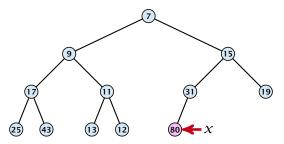


Maintain a pointer to the last element *x*.

We can compute the successor of x (last element when an element is inserted) in time O(log n).

go up until the last edge used was a left edge.

if you hit the root on the way up, go to the leftmost: element; insert a new element as a left child;





8.1 Binary Heaps

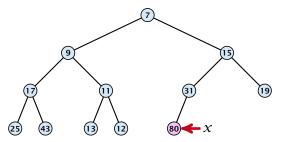
◆ 個 ▶ ◆ 置 ▶ ◆ 置 ▶ 313/612

Maintain a pointer to the last element *x*.

► We can compute the successor of x (last element when an element is inserted) in time O(log n).

go up until the last edge used was a left edge. go right; go left until you reach a null-pointer.

if you hit the root on the way up, go to the leftmost element; insert a new element as a left child;





8.1 Binary Heaps

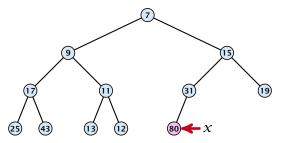
◆ 個 ▶ ◆ 置 ▶ ◆ 置 ▶ 313/612

Maintain a pointer to the last element *x*.

► We can compute the successor of x (last element when an element is inserted) in time O(log n).

go up until the last edge used was a left edge. go right; go left until you reach a null-pointer.

if you hit the root on the way up, go to the leftmost element; insert a new element as a left child;



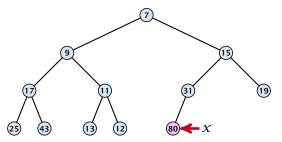


Maintain a pointer to the last element *x*.

► We can compute the successor of x (last element when an element is inserted) in time O(log n).

go up until the last edge used was a left edge. go right; go left until you reach a null-pointer.

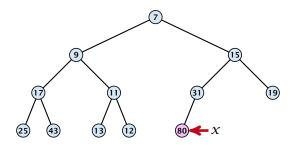
if you hit the root on the way up, go to the leftmost element; insert a new element as a left child;





1. Insert element at successor of *x*.

2. Exchange with parent until heap property is fulfilled.

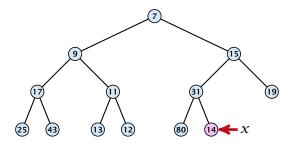


Note that an exchange can either be done by moving the data or by changing pointers. The latter method leads to an addressable priority queue.



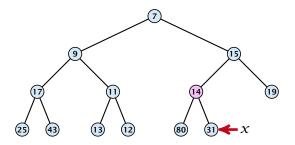
▲ @ ▶ ▲ 클 ▶ ▲ 클 ▶ 314/612

- 1. Insert element at successor of *x*.
- 2. Exchange with parent until heap property is fulfilled.



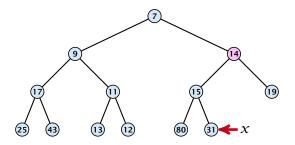


- 1. Insert element at successor of *x*.
- 2. Exchange with parent until heap property is fulfilled.






- 1. Insert element at successor of *x*.
- 2. Exchange with parent until heap property is fulfilled.



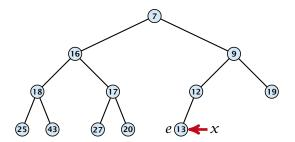


- 1. Insert element at successor of *x*.
- 2. Exchange with parent until heap property is fulfilled.





- Exchange the element to be deleted with the element *e* pointed to by *x*.
- 2. Restore the heap-property for the element *e*.



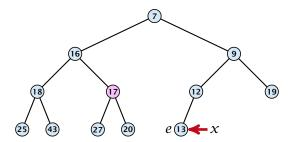
At its new position *e* may either travel up or down in the tree (but not both directions).



8.1 Binary Heaps

▲ 個 ト ▲ 臣 ト ▲ 臣 ト 315/612

- Exchange the element to be deleted with the element *e* pointed to by *x*.
- **2.** Restore the heap-property for the element *e*.



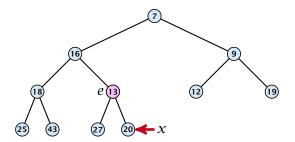
At its new position *e* may either travel up or down in the tree (but not both directions).



8.1 Binary Heaps

▲ 圖 ▶ ▲ 圖 ▶ ▲ 圖 ▶ 315/612

- Exchange the element to be deleted with the element *e* pointed to by *x*.
- **2.** Restore the heap-property for the element *e*.



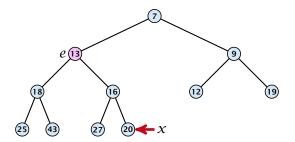
At its new position *e* may either travel up or down in the tree (but not both directions).



8.1 Binary Heaps

▲ 個 ト ▲ 臣 ト ▲ 臣 ト 315/612

- Exchange the element to be deleted with the element *e* pointed to by *x*.
- **2.** Restore the heap-property for the element *e*.

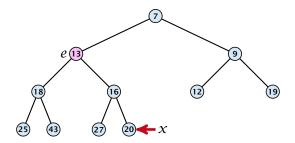


At its new position *e* may either travel up or down in the tree (but not both directions).



▲圖▶ ▲ 圖▶ ▲ 圖▶ 315/612

- Exchange the element to be deleted with the element *e* pointed to by *x*.
- **2.** Restore the heap-property for the element *e*.



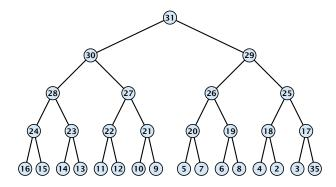
At its new position e may either travel up or down in the tree (but not both directions).



- **minimum()**: return the root-element. Time $\mathcal{O}(1)$.
- **is-empty():** check whether root-pointer is null. Time $\mathcal{O}(1)$.
- **insert**(*k*): insert at *x* and bubble up. Time $O(\log n)$.
- **delete**(*h*): swap with x and bubble up or sift-down. Time $O(\log n)$.



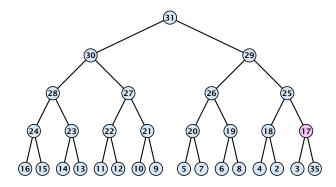
We can build a heap in linear time:





8.1 Binary Heaps

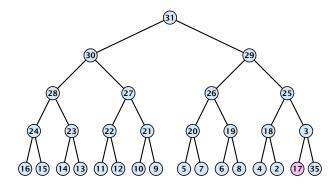
We can build a heap in linear time:





8.1 Binary Heaps

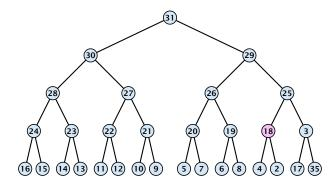
We can build a heap in linear time:





8.1 Binary Heaps

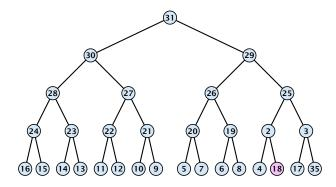
We can build a heap in linear time:





8.1 Binary Heaps

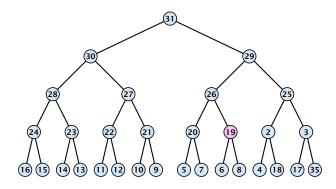
We can build a heap in linear time:





8.1 Binary Heaps

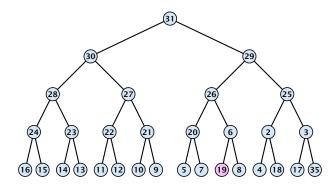
We can build a heap in linear time:





8.1 Binary Heaps

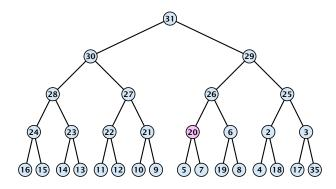
We can build a heap in linear time:





8.1 Binary Heaps

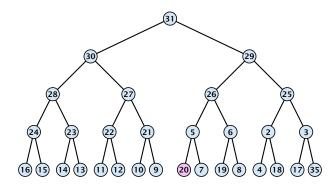
We can build a heap in linear time:





8.1 Binary Heaps

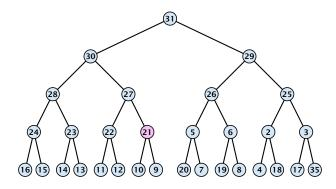
We can build a heap in linear time:





8.1 Binary Heaps

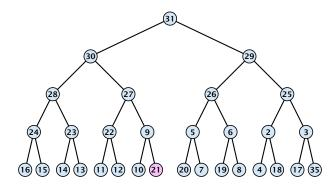
We can build a heap in linear time:





8.1 Binary Heaps

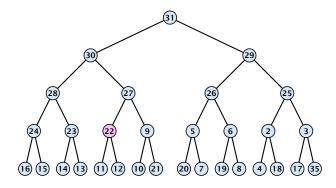
We can build a heap in linear time:





8.1 Binary Heaps

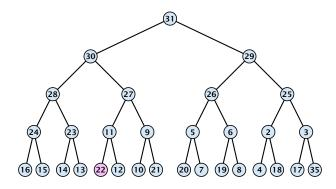
We can build a heap in linear time:





8.1 Binary Heaps

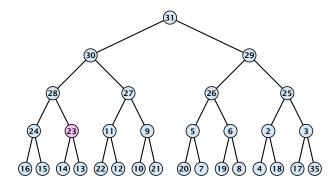
We can build a heap in linear time:





8.1 Binary Heaps

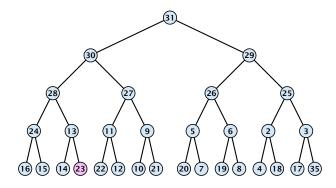
We can build a heap in linear time:





8.1 Binary Heaps

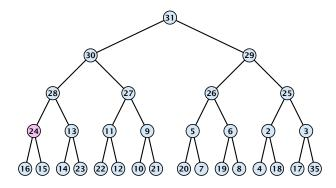
We can build a heap in linear time:





8.1 Binary Heaps

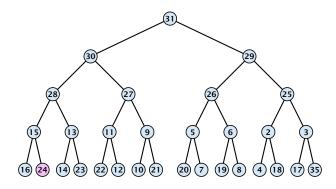
We can build a heap in linear time:





8.1 Binary Heaps

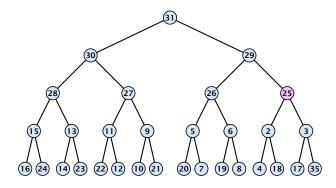
We can build a heap in linear time:





8.1 Binary Heaps

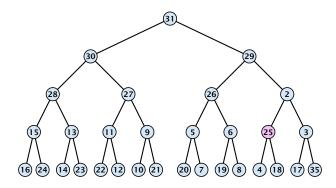
We can build a heap in linear time:





8.1 Binary Heaps

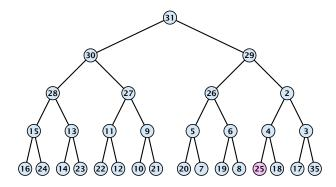
We can build a heap in linear time:





8.1 Binary Heaps

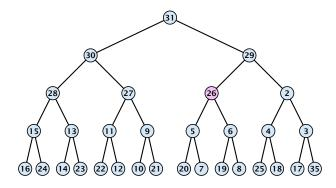
We can build a heap in linear time:





8.1 Binary Heaps

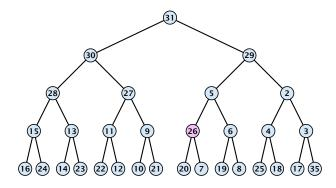
We can build a heap in linear time:





8.1 Binary Heaps

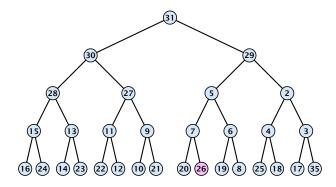
We can build a heap in linear time:





8.1 Binary Heaps

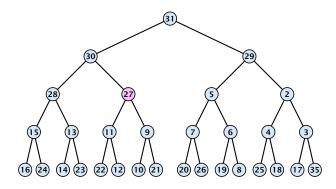
We can build a heap in linear time:





8.1 Binary Heaps

We can build a heap in linear time:

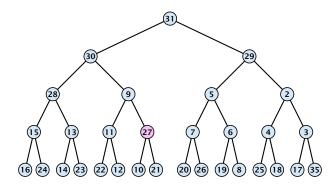


$$\sum_{\text{levels } \ell} 2^{\ell} \cdot (h - \ell) = \mathcal{O}(2^h) = \mathcal{O}(n)$$



8.1 Binary Heaps

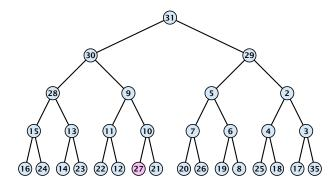
We can build a heap in linear time:





8.1 Binary Heaps

We can build a heap in linear time:

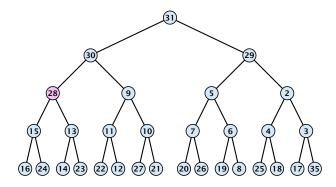


 $\sum_{\text{levels } \ell} 2^{\ell} \cdot (h - \ell) = \mathcal{O}(2^h) = \mathcal{O}(n)$



8.1 Binary Heaps

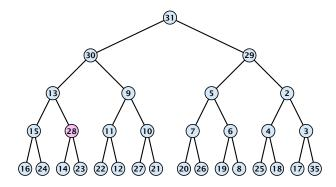
We can build a heap in linear time:





8.1 Binary Heaps

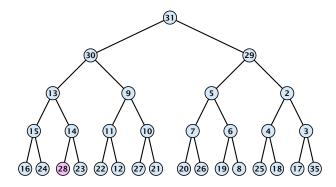
We can build a heap in linear time:





8.1 Binary Heaps

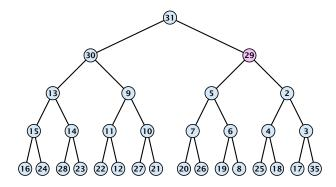
We can build a heap in linear time:





8.1 Binary Heaps

We can build a heap in linear time:

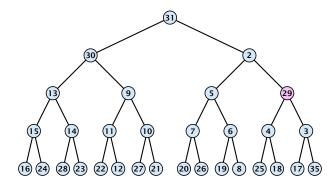


 $\sum_{\text{levels } \ell} 2^{\ell} \cdot (h - \ell) = \mathcal{O}(2^h) = \mathcal{O}(n)$



8.1 Binary Heaps

We can build a heap in linear time:

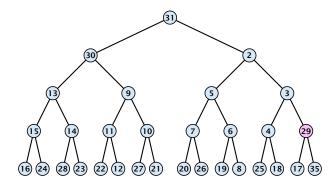


 $\sum_{\text{levels } \ell} 2^{\ell} \cdot (h - \ell) = \mathcal{O}(2^h) = \mathcal{O}(n)$



8.1 Binary Heaps

We can build a heap in linear time:

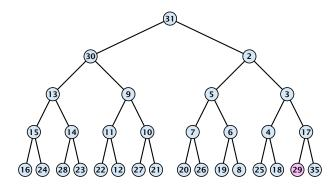


 $\sum_{\text{levels } \ell} 2^{\ell} \cdot (h - \ell) = \mathcal{O}(2^h) = \mathcal{O}(n)$



8.1 Binary Heaps

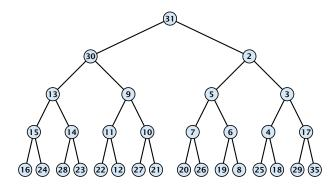
We can build a heap in linear time:





8.1 Binary Heaps

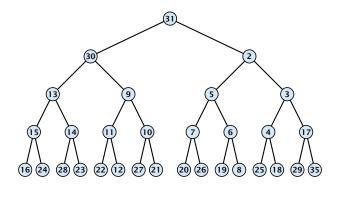
We can build a heap in linear time:





8.1 Binary Heaps

We can build a heap in linear time:



$$\sum_{\text{levels } \ell} 2^{\ell} \cdot (h - \ell) = \mathcal{O}(2^h) = \mathcal{O}(n)$$



8.1 Binary Heaps

Operations:

- **minimum()**: Return the root-element. Time $\mathcal{O}(1)$.
- **is-empty():** Check whether root-pointer is null. Time $\mathcal{O}(1)$.
- **insert**(*k*): Insert at *x* and bubble up. Time $O(\log n)$.
- **delete**(*h*): Swap with x and bubble up or sift-down. Time $O(\log n)$.
- ▶ build(x₁,..., x_n): Insert elements arbitrarily; then do sift-down operations starting with the lowest layer in the tree. Time O(n).



The standard implementation of binary heaps is via arrays. Let A[0, ..., n-1] be an array

- The parent of *i*-th element is at position $\lfloor \frac{i-1}{2} \rfloor$.
- The left child of *i*-th element is at position 2i + 1.
- The right child of *i*-th element is at position 2i + 2.

Finding the successor of x is much easier than in the description on the previous slide. Simply increase or decrease x.



The standard implementation of binary heaps is via arrays. Let A[0, ..., n-1] be an array

- The parent of *i*-th element is at position $\lfloor \frac{i-1}{2} \rfloor$.
- The left child of *i*-th element is at position 2i + 1.
- The right child of *i*-th element is at position 2i + 2.

Finding the successor of x is much easier than in the description on the previous slide. Simply increase or decrease x.



The standard implementation of binary heaps is via arrays. Let A[0, ..., n-1] be an array

- The parent of *i*-th element is at position $\lfloor \frac{i-1}{2} \rfloor$.
- The left child of *i*-th element is at position 2i + 1.
- The right child of *i*-th element is at position 2i + 2.

Finding the successor of x is much easier than in the description on the previous slide. Simply increase or decrease x.



The standard implementation of binary heaps is via arrays. Let A[0, ..., n-1] be an array

- The parent of *i*-th element is at position $\lfloor \frac{i-1}{2} \rfloor$.
- The left child of *i*-th element is at position 2i + 1.
- The right child of *i*-th element is at position 2i + 2.

Finding the successor of x is much easier than in the description on the previous slide. Simply increase or decrease x.

