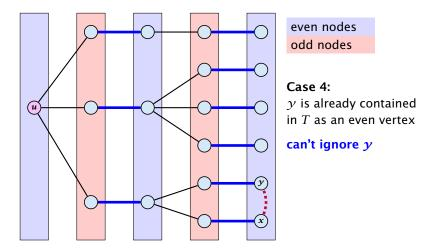
How to find an augmenting path?

Construct an alternating tree.



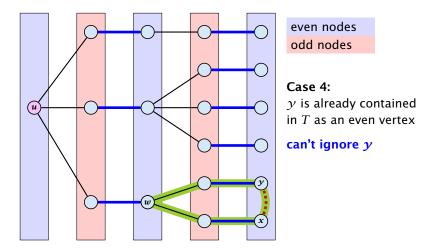


21 Maximum Matching in General Graphs

▲ 個 ▶ ▲ 臣 ▶ ▲ 臣 ▶ 588/609

How to find an augmenting path?

Construct an alternating tree.



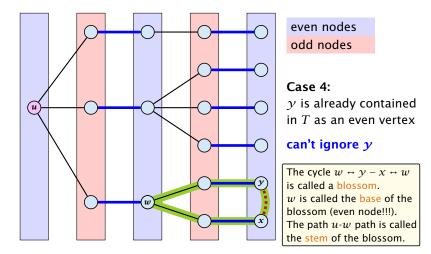


21 Maximum Matching in General Graphs

▲ 個 ▶ ▲ 聖 ▶ ▲ 聖 ▶ 588/609

How to find an augmenting path?

Construct an alternating tree.





21 Maximum Matching in General Graphs

Definition 9

A flower in a graph G = (V, E) w.r.t. a matching M and a (free) root node r, is a subgraph with two components:

- A stem is an even length alternating path that starts at the root node r and terminates at some node w. We permit the possibility that r = w (empty stem).
- A blossom is an odd length alternating cycle that starts and terminates at the terminal node w of a stem and has no other node in common with the stem. w is called the base of the blossom.

Definition 9

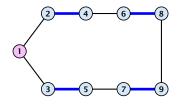
A flower in a graph G = (V, E) w.r.t. a matching M and a (free) root node r, is a subgraph with two components:

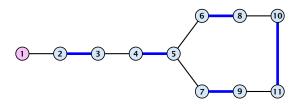
- A stem is an even length alternating path that starts at the root node r and terminates at some node w. We permit the possibility that r = w (empty stem).
- A blossom is an odd length alternating cycle that starts and terminates at the terminal node w of a stem and has no other node in common with the stem. w is called the base of the blossom.

Definition 9

A flower in a graph G = (V, E) w.r.t. a matching M and a (free) root node r, is a subgraph with two components:

- A stem is an even length alternating path that starts at the root node r and terminates at some node w. We permit the possibility that r = w (empty stem).
- A blossom is an odd length alternating cycle that starts and terminates at the terminal node w of a stem and has no other node in common with the stem. w is called the base of the blossom.







21 Maximum Matching in General Graphs

▲ @ ▶ ▲ 臣 ▶ ▲ 臣 ▶ 590/609

- 1. A stem spans $2\ell + 1$ nodes and contains ℓ matched edges for some integer $\ell \ge 0$.
- **2.** A blossom spans 2k + 1 nodes and contains k matched edges for some integer $k \ge 1$. The matched edges match all nodes of the blossom except the base.
- **3.** The base of a blossom is an even node (if the stem is part of an alternating tree starting at *r*).

- 1. A stem spans $2\ell + 1$ nodes and contains ℓ matched edges for some integer $\ell \ge 0$.
- **2.** A blossom spans 2k + 1 nodes and contains k matched edges for some integer $k \ge 1$. The matched edges match all nodes of the blossom except the base.
- **3.** The base of a blossom is an even node (if the stem is part of an alternating tree starting at *r*).



- 1. A stem spans $2\ell + 1$ nodes and contains ℓ matched edges for some integer $\ell \ge 0$.
- **2.** A blossom spans 2k + 1 nodes and contains k matched edges for some integer $k \ge 1$. The matched edges match all nodes of the blossom except the base.
- 3. The base of a blossom is an even node (if the stem is part of an alternating tree starting at *r*).

Properties:

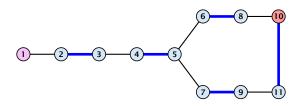
- 4. Every node x in the blossom (except its base) is reachable from the root (or from the base of the blossom) through two distinct alternating paths; one with even and one with odd length.
- 5. The even alternating path to *x* terminates with a matched edge and the odd path with an unmatched edge.



21 Maximum Matching in General Graphs

- 4. Every node x in the blossom (except its base) is reachable from the root (or from the base of the blossom) through two distinct alternating paths; one with even and one with odd length.
- 5. The even alternating path to *x* terminates with a matched edge and the odd path with an unmatched edge.







21 Maximum Matching in General Graphs

◆ @ ▶ ◆ 聖 ▶ ◆ 聖 ▶ 593/609 When during the alternating tree construction we discover a blossom B we replace the graph G by G' = G/B, which is obtained from G by contracting the blossom B.

- Delete all vertices in *B* (and its incident edges) from *G*.
- Add a new (pseudo-)vertex b. The new vertex b is connected to all vertices in V \ B that had at least one edge to a vertex from B.



21 Maximum Matching in General Graphs

Shrinking Blossoms

When during the alternating tree construction we discover a blossom *B* we replace the graph *G* by G' = G/B, which is obtained from *G* by contracting the blossom *B*.

- ▶ Delete all vertices in *B* (and its incident edges) from *G*.
- Add a new (pseudo-)vertex b. The new vertex b is connected to all vertices in V \ B that had at least one edge to a vertex from B.



21 Maximum Matching in General Graphs

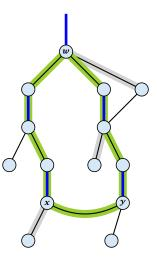
When during the alternating tree construction we discover a blossom B we replace the graph G by G' = G/B, which is obtained from G by contracting the blossom B.

- Delete all vertices in *B* (and its incident edges) from *G*.
- Add a new (pseudo-)vertex b. The new vertex b is connected to all vertices in V \ B that had at least one edge to a vertex from B.



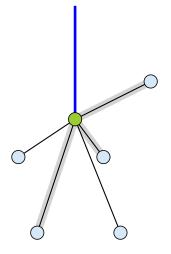
Shrinking Blossoms

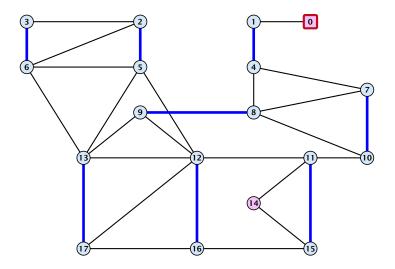
- Edges of T that connect a node u not in B to a node in B become tree edges in T' connecting u to b.
- Matching edges (there is at most one) that connect a node u not in B to a node in B become matching edges in M'.
- Nodes that are connected in G to at least one node in B become connected to b in G'.



Shrinking Blossoms

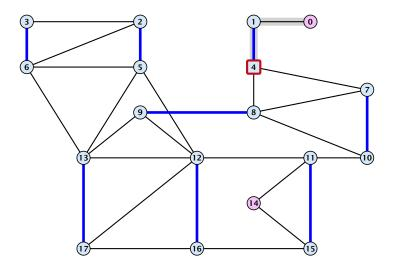
- Edges of T that connect a node u not in B to a node in B become tree edges in T' connecting u to b.
- Matching edges (there is at most one) that connect a node u not in B to a node in B become matching edges in M'.
- Nodes that are connected in G to at least one node in B become connected to b in G'.





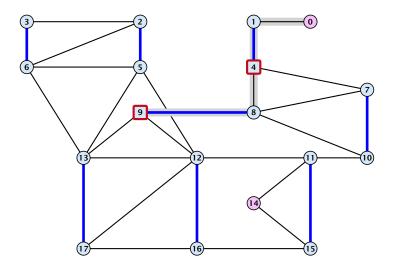


21 Maximum Matching in General Graphs





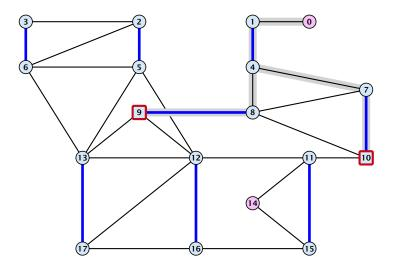
21 Maximum Matching in General Graphs





21 Maximum Matching in General Graphs

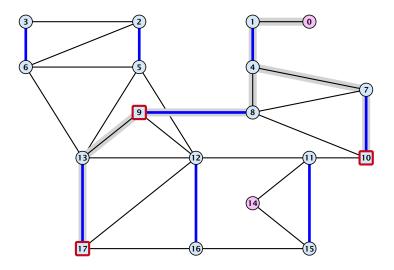
▲ @ ▶ ▲ 볼 ▶ ▲ 볼 ▶ 596/609





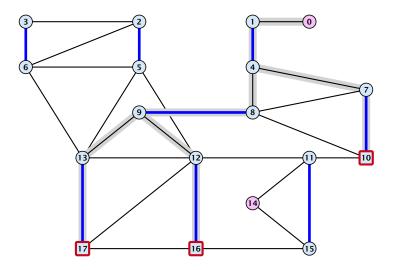
21 Maximum Matching in General Graphs

▲ @ ▶ ▲ 볼 ▶ ▲ 볼 ▶ 596/609



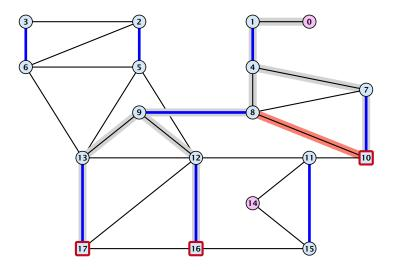


21 Maximum Matching in General Graphs



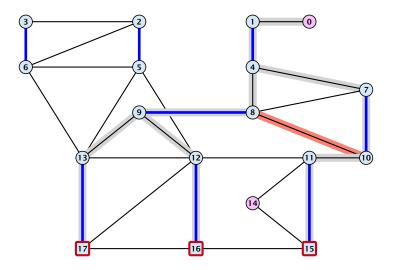


21 Maximum Matching in General Graphs





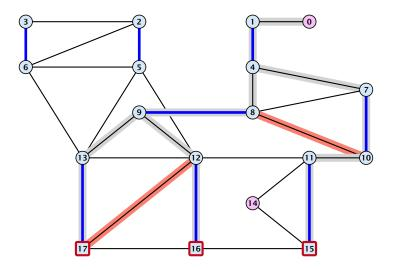
21 Maximum Matching in General Graphs





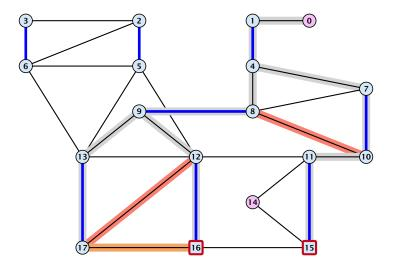
21 Maximum Matching in General Graphs

▲ @ ▶ ▲ 볼 ▶ ▲ 볼 ▶ 596/609





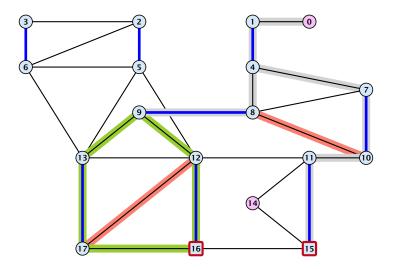
21 Maximum Matching in General Graphs





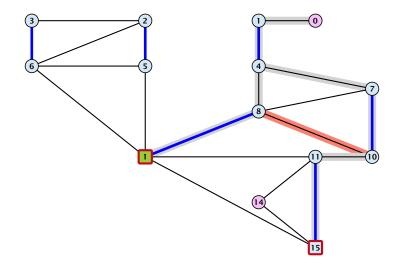
21 Maximum Matching in General Graphs

▲ @ ▶ ▲ 볼 ▶ ▲ 볼 ▶ 596/609





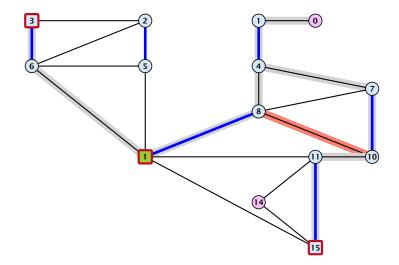
21 Maximum Matching in General Graphs





21 Maximum Matching in General Graphs

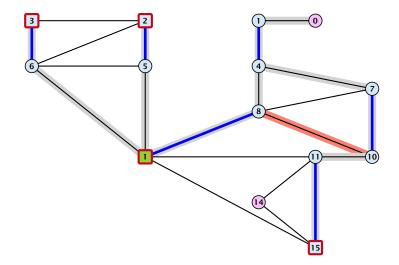
▲ @ ▶ ▲ 클 ▶ ▲ 클 ▶ 596/609





21 Maximum Matching in General Graphs

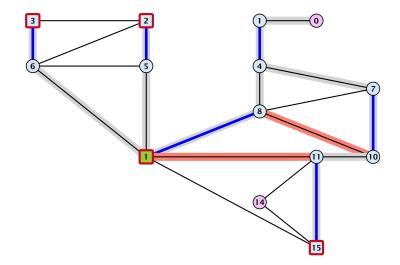
▲ @ ▶ ▲ 볼 ▶ ▲ 볼 ▶ 596/609





21 Maximum Matching in General Graphs

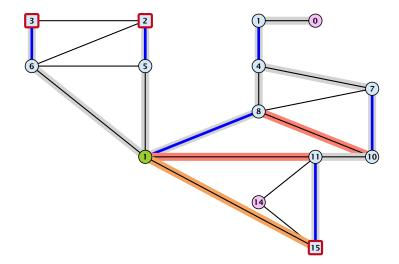
▲ @ ▶ ▲ 볼 ▶ ▲ 볼 ▶ 596/609





21 Maximum Matching in General Graphs

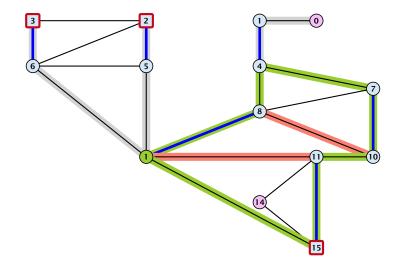
▲ @ ▶ ▲ 클 ▶ ▲ 클 ▶ 596/609





21 Maximum Matching in General Graphs

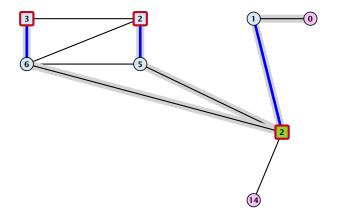
▲ @ ▶ ▲ 클 ▶ ▲ 클 ▶ 596/609





21 Maximum Matching in General Graphs

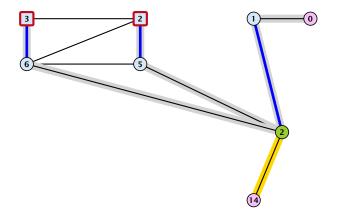
▲ @ ▶ ▲ 볼 ▶ ▲ 볼 ▶ 596/609





21 Maximum Matching in General Graphs

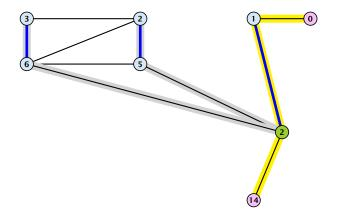
▲ @ ▶ ▲ 臣 ▶ ▲ 臣 ▶ 596/609





21 Maximum Matching in General Graphs

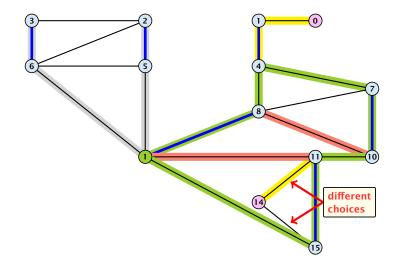
▲ @ ▶ ▲ 聖 ▶ ▲ 聖 ▶ 596/609





21 Maximum Matching in General Graphs

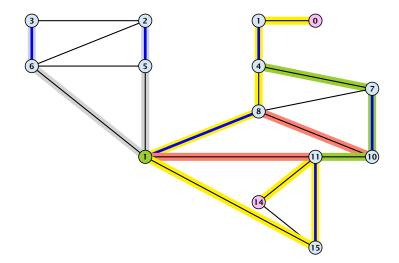
▲ @ ▶ ▲ 聖 ▶ ▲ 聖 ▶ 596/609





21 Maximum Matching in General Graphs

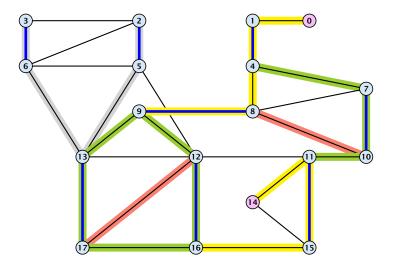
▲ @ ▶ ▲ ≧ ▶ ▲ ≧ ▶ 596/609





21 Maximum Matching in General Graphs

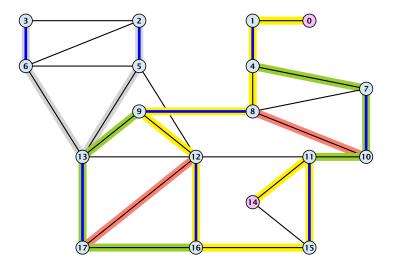
▲ @ ▶ ▲ 볼 ▶ ▲ 볼 ▶ 596/609





21 Maximum Matching in General Graphs


▲ 個 ▶ ▲ 필 ▶ ▲ 필 ▶ 596/609





21 Maximum Matching in General Graphs

▲ 個 ▶ ▲ 필 ▶ ▲ 필 ▶ 596/609





21 Maximum Matching in General Graphs

▲ 個 ▶ ▲ 필 ▶ ▲ 필 ▶ 596/609

Assume that in *G* we have a flower w.r.t. matching *M*. Let *r* be the root, *B* the blossom, and *w* the base. Let graph G' = G/B with pseudonode *b*. Let *M'* be the matching in the contracted graph.

Lemma 10

If G' contains an augmenting path P' starting at r (or the pseudo-node containing r) w.r.t. the matching M' then G contains an augmenting path starting at r w.r.t. matching M.



Assume that in *G* we have a flower w.r.t. matching *M*. Let *r* be the root, *B* the blossom, and *w* the base. Let graph G' = G/B with pseudonode *b*. Let *M'* be the matching in the contracted graph.

Lemma 10

If G' contains an augmenting path P' starting at r (or the pseudo-node containing r) w.r.t. the matching M' then G contains an augmenting path starting at r w.r.t. matching M.



Proof.

If P' does not contain b it is also an augmenting path in G.



21 Maximum Matching in General Graphs

◆ 個 ト ◆ 聖 ト ◆ 聖 ト 598/609

Proof.

If P' does not contain b it is also an augmenting path in G.

Case 1: non-empty stem

Next suppose that the stem is non-empty.



Proof.

If P' does not contain b it is also an augmenting path in G.

Case 1: non-empty stem

Next suppose that the stem is non-empty.





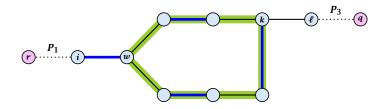
Proof.

If P' does not contain b it is also an augmenting path in G.

Case 1: non-empty stem

Next suppose that the stem is non-empty.







21 Maximum Matching in General Graphs

◆ □ ト < 三 ト < 三 ト</p>

- After the expansion ℓ must be incident to some node in the blossom. Let this node be k.
- If $k \neq w$ there is an alternating path P_2 from w to k that ends in a matching edge.
- ▶ $P_1 \circ (i, w) \circ P_2 \circ (k, \ell) \circ P_3$ is an alternating path.
- ▶ If k = w then $P_1 \circ (i, w) \circ (w, \ell) \circ P_3$ is an alternating path.

Proof.

Case 2: empty stem

If the stem is empty then after expanding the blossom,

w = r.

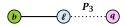


Proof.

Case 2: empty stem

If the stem is empty then after expanding the blossom,

w = r.



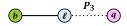


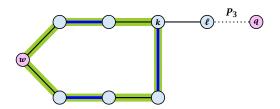
Proof.

Case 2: empty stem

If the stem is empty then after expanding the blossom,

w = r.







21 Maximum Matching in General Graphs

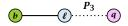
◆ 個 ▶ < 置 ▶ < 置 ▶ 600/609

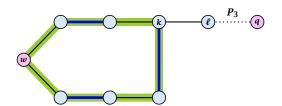
Proof.

Case 2: empty stem

If the stem is empty then after expanding the blossom,

w = r.





• The path $r \circ P_2 \circ (k, \ell) \circ P_3$ is an alternating path.



Lemma 11

If G contains an augmenting path P from r to q w.r.t. matching M then G' contains an augmenting path from r (or the pseudo-node containing r) to q w.r.t. M'.



Proof.

- If P does not contain a node from B there is nothing to prove.
- We can assume that *r* and *q* are the only free nodes in *G*.

Case 1: empty stem

Let i be the last node on the path P that is part of the blossom.

- *P* is of the form $P_1 \circ (i, j) \circ P_2$, for some node *j* and (i, j) is unmatched.
- $(b, j) \circ P_2$ is an augmenting path in the contracted network.



Proof.

- If P does not contain a node from B there is nothing to prove.
- We can assume that *r* and *q* are the only free nodes in *G*.

Case 1: empty stem

Let i be the last node on the path P that is part of the blossom.

P is of the form $P_1 \circ (i, j) \circ P_2$, for some node j and (i, j) is unmatched.

 $(b, j) \circ P_2$ is an augmenting path in the contracted network.



Proof.

- If P does not contain a node from B there is nothing to prove.
- We can assume that *r* and *q* are the only free nodes in *G*.

Case 1: empty stem

Let *i* be the last node on the path *P* that is part of the blossom.

P is of the form $P_1 \circ (i, j) \circ P_2$, for some node j and (i, j) is unmatched.

 $(b, j) \circ P_2$ is an augmenting path in the contracted network.



Proof.

- If P does not contain a node from B there is nothing to prove.
- We can assume that *r* and *q* are the only free nodes in *G*.

Case 1: empty stem

Let i be the last node on the path P that is part of the blossom.

P is of the form $P_1 \circ (i, j) \circ P_2$, for some node *j* and (i, j) is unmatched.

 $(b, j) \circ P_2$ is an augmenting path in the contracted network.



Proof.

- If P does not contain a node from B there is nothing to prove.
- We can assume that *r* and *q* are the only free nodes in *G*.

Case 1: empty stem

Let *i* be the last node on the path *P* that is part of the blossom. *P* is of the form $P_1 \circ (i, j) \circ P_2$, for some node *j* and (i, j) is unmatched.

 $(b, j) \circ P_2$ is an augmenting path in the contracted network.



Proof.

- If P does not contain a node from B there is nothing to prove.
- We can assume that *r* and *q* are the only free nodes in *G*.

Case 1: empty stem

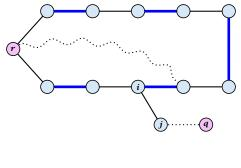
Let i be the last node on the path P that is part of the blossom.

P is of the form $P_1 \circ (i, j) \circ P_2$, for some node *j* and (i, j) is unmatched.

 $(b, j) \circ P_2$ is an augmenting path in the contracted network.



Illustration for Case 1:







21 Maximum Matching in General Graphs

◆ @ ▶ ◆ 臺 ▶ **◆** 臺 ▶ 603/609

FADS

Case 2: non-empty stem

FADS

Case 2: non-empty stem

Let P_3 be alternating path from r to w; this exists because r and *w* are root and base of a blossom. Define $M_{+} = M \oplus P_{3}$.

FADS

Case 2: non-empty stem

Let P_3 be alternating path from r to w; this exists because r and *w* are root and base of a blossom. Define $M_{+} = M \oplus P_{3}$.

In M_+ , r is matched and w is unmatched.

Case 2: non-empty stem

Let P_3 be alternating path from r to w; this exists because r and w are root and base of a blossom. Define $M_+ = M \oplus P_3$.

In M_+ , r is matched and w is unmatched.

G must contain an augmenting path w.r.t. matching M_+ , since M and M_+ have same cardinality.

This path must go between w and q as these are the only unmatched vertices w.r.t. M_+ .

For M'_+ the blossom has an empty stem. Case 1 applies.

G' has an augmenting path w.r.t. M'_+ . It must also have an augmenting path w.r.t. M', as both matchings have the same cardinality.

Case 2: non-empty stem

Let P_3 be alternating path from r to w; this exists because r and w are root and base of a blossom. Define $M_+ = M \oplus P_3$.

In M_+ , r is matched and w is unmatched.

G must contain an augmenting path w.r.t. matching M_+ , since M and M_+ have same cardinality.

This path must go between w and q as these are the only unmatched vertices w.r.t. M_+ .

For M'_+ the blossom has an empty stem. Case 1 applies. G' has an augmenting path w.r.t. M'_+ . It must also have an augmenting path w.r.t. M', as both matchings have the same cardinality.

Case 2: non-empty stem

Let P_3 be alternating path from r to w; this exists because r and w are root and base of a blossom. Define $M_+ = M \oplus P_3$.

In M_+ , r is matched and w is unmatched.

G must contain an augmenting path w.r.t. matching M_+ , since M and M_+ have same cardinality.

This path must go between w and q as these are the only unmatched vertices w.r.t. M_+ .

For M'_+ the blossom has an empty stem. Case 1 applies.

G' has an augmenting path w.r.t. M'_+ . It must also have an augmenting path w.r.t. M', as both matchings have the same cardinality.

FADS

© Ernst Mayr, Harald Räcke

Case 2: non-empty stem

Let P_3 be alternating path from r to w; this exists because r and w are root and base of a blossom. Define $M_+ = M \oplus P_3$.

In M_+ , r is matched and w is unmatched.

G must contain an augmenting path w.r.t. matching M_+ , since M and M_+ have same cardinality.

This path must go between w and q as these are the only unmatched vertices w.r.t. M_+ .

For M'_+ the blossom has an empty stem. Case 1 applies.

G' has an augmenting path w.r.t. M'_+ . It must also have an augmenting path w.r.t. M', as both matchings have the same cardinality.

This path must go between r and q.

▲御 ▶ ▲ 国 ▶ ▲ 国 ♪

Case 2: non-empty stem

Let P_3 be alternating path from r to w; this exists because r and w are root and base of a blossom. Define $M_+ = M \oplus P_3$.

In M_+ , r is matched and w is unmatched.

G must contain an augmenting path w.r.t. matching M_+ , since M and M_+ have same cardinality.

This path must go between w and q as these are the only unmatched vertices w.r.t. M_+ .

For M'_+ the blossom has an empty stem. Case 1 applies.

G' has an augmenting path w.r.t. M'_+ . It must also have an augmenting path w.r.t. M', as both matchings have the same cardinality.

Algorithm 54 search(*r*, *found*)

- 1: set $\bar{A}(i) \leftarrow A(i)$ for all nodes i
- 2: *found* ← false
- 3: unlabel all nodes;
- 4: give an even label to r and initialize $list \leftarrow \{r\}$
- 5: while $list \neq \emptyset$ do
- 6: delete a node *i* from *list*
- 7: examine(*i*, *found*)
- 8: **if** *found* = true **then return**

Search for an augmenting path starting at *r*.

Algorithm 54 search(r, found)

- 1: set $\overline{A}(i) \leftarrow A(i)$ for all nodes i
- 2: *found* \leftarrow false
- 3: unlabel all nodes;
- 4: give an even label to r and initialize *list* \leftarrow {r}
- 5: while $list \neq \emptyset$ do
- 6: delete a node *i* from *list*
- 7: examine(*i*, *found*)
- 8: **if** *found* = true **then return**

A(i) contains neighbours of node i.

We create a copy $\bar{A}(i)$ so that we later can shrink blossoms.

- 1: set $\bar{A}(i) \leftarrow A(i)$ for all nodes i
- 2: *found* ← false
- 3: unlabel all nodes;
- 4: give an even label to r and initialize *list* \leftarrow {r}
- 5: while $list \neq \emptyset$ do
- 6: delete a node *i* from *list*
- 7: examine(*i*, *found*)
- 8: **if** *found* = true **then return**

found is just a Boolean that allows to abort the search process...

- 1: set $\bar{A}(i) \leftarrow A(i)$ for all nodes i
- 2: *found* \leftarrow false
- 3: unlabel all nodes;
- 4: give an even label to r and initialize *list* \leftarrow {r}
- 5: while $list \neq \emptyset$ do
- 6: delete a node *i* from *list*
- 7: examine(*i*, *found*)
- 8: **if** *found* = true **then return**

In the beginning no node is in the tree.

- 1: set $\bar{A}(i) \leftarrow A(i)$ for all nodes i
- 2: *found* ← false
- 3: unlabel all nodes;
- 4: give an even label to r and initialize $list \leftarrow \{r\}$
- 5: while $list \neq \emptyset$ do
- 6: delete a node *i* from *list*
- 7: examine(*i*, *found*)
- 8: **if** *found* = true **then return**

Put the root in the tree.

list could also be a set or a stack.

- 1: set $\bar{A}(i) \leftarrow A(i)$ for all nodes i
- 2: *found* \leftarrow false
- 3: unlabel all nodes;
- 4: give an even label to r and initialize *list* \leftarrow {r}
- 5: while $list \neq \emptyset$ do
- 6: delete a node *i* from *list*
- 7: examine(*i*, *found*)
- 8: **if** *found* = true **then return**

As long as there are nodes with unexamined neighbours...

- 1: set $\bar{A}(i) \leftarrow A(i)$ for all nodes i
- 2: *found* ← false
- 3: unlabel all nodes;
- 4: give an even label to r and initialize *list* \leftarrow {r}
- 5: while $list \neq \emptyset$ do
- 6: delete a node *i* from *list*
- 7: examine(*i*, *found*)
- 8: **if** *found* = true **then return**

...examine the next one

- 1: set $\bar{A}(i) \leftarrow A(i)$ for all nodes i
- 2: *found* ← false
- 3: unlabel all nodes;
- 4: give an even label to r and initialize *list* \leftarrow {r}
- 5: while $list \neq \emptyset$ do
- 6: delete a node *i* from *list*
- 7: examine(*i*, *found*)
- 8: **if** *found* = true **then return**

If you found augmenting path abort and start from next root.

Algorithm 55 examine(*i*, *found*)

1:	for all $j \in \overline{A}(i)$ do
2:	if j is even then contract (i, j) and return
3:	if <i>j</i> is unmatched then
4:	$q \leftarrow j;$
5:	$\operatorname{pred}(q) \leftarrow i;$
6:	<i>found</i> ← true;
7:	return
8:	if <i>j</i> is matched and unlabeled then
9:	$pred(j) \leftarrow i;$
10:	$pred(mate(j)) \leftarrow j;$
11:	add mate (j) to $list$

Examine the neighbours of a node *i*

Algorithm 55 examine(<i>i</i> , <i>found</i>)		
1: for a	$ j \in \bar{A}(i) do$	
2: if	f j is even then contract (i, j) and return	
3: if	f <i>j</i> is unmatched then	
4:	$q \leftarrow j;$	
5:	$\operatorname{pred}(q) \leftarrow i;$	
6:	<i>found</i> ← true;	
7:	return	
8: if	f <i>j</i> is matched and unlabeled then	
9:	$\operatorname{pred}(j) \leftarrow i;$	
10:	$pred(mate(j)) \leftarrow j;$	
11:	add mate(j) to list	

For all neighbours *j* do...

Algorithm 55 examine(<i>i</i> , <i>found</i>)		
1: for all $j \in \overline{A}(i)$ do		
2: if j is even then contract (i, j) and return		
3: if <i>j</i> is unmatched then		
4: $q \leftarrow j;$		
5: $\operatorname{pred}(q) \leftarrow i;$		
6: $found \leftarrow true;$		
7: return		
8: if <i>j</i> is matched and unlabeled then		
9: $\operatorname{pred}(j) \leftarrow i;$		
0: $\operatorname{pred}(\operatorname{mate}(j)) \leftarrow j;$		
1: add mate (j) to <i>list</i>		

You have found a blossom...

Algorithm 55 examine(<i>i</i> , <i>found</i>)		
1: for all $j \in \overline{A}(i)$ do		
2: if j is even then contract (i, j) and return		
3: if <i>j</i> is unmatched then		
4: $q \leftarrow j;$		
5: $\operatorname{pred}(q) \leftarrow i;$		
6: $found \leftarrow true;$		
7: return		
8: if <i>j</i> is matched and unlabeled then		
9: $\operatorname{pred}(j) \leftarrow i;$		
10: $\operatorname{pred}(\operatorname{mate}(j)) \leftarrow j;$		
11: $add mate(j) to list$		

You have found a free node which gives you an augmenting path.

Algorithm 55 examine(<i>i</i> , <i>found</i>)		
1: for all $j \in \overline{A}(i)$ do		
2: if <i>j</i> is even then contract(<i>i</i> , <i>j</i>) and return		
3: if <i>j</i> is unmatched then		
4: $q \leftarrow j;$		
5: $\operatorname{pred}(q) \leftarrow i;$		
6: $found \leftarrow true;$		
7: return		
8: if <i>j</i> is matched and unlabeled then		
9: $\operatorname{pred}(j) \leftarrow i;$		
0: $\operatorname{pred}(\operatorname{mate}(j)) \leftarrow j;$		
1: $add mate(j) to list$		

If you find a matched node that is not in the tree you grow...

Algorithm 55 examine(*i*, *found*)

1:	for all $j \in \overline{A}(i)$ do
2:	if j is even then contract (i, j) and return
3:	if <i>j</i> is unmatched then
4:	$q \leftarrow j;$
5:	$\operatorname{pred}(q) \leftarrow i;$
6:	<i>found</i> ← true;
7:	return
8:	if <i>j</i> is matched and unlabeled then
9:	$\operatorname{pred}(j) \leftarrow i;$
10:	$pred(mate(j)) \leftarrow j;$
11:	add mate (j) to <i>list</i>

mate(j) is a new node from which you can grow further.

- 1: trace pred-indices of i and j to identify a blossom B
- 2: create new node b and set $\bar{A}(b) \leftarrow \bigcup_{x \in B} \bar{A}(x)$
- 3: label *b* even and add to *list*
- 4: update $\bar{A}(j) \leftarrow \bar{A}(j) \cup \{b\}$ for each $j \in \bar{A}(b)$
- 5: form a circular double linked list of nodes in B
- 6: delete nodes in *B* from the graph

Contract blossom identified by nodes i and j



21 Maximum Matching in General Graphs

- 1: trace pred-indices of i and j to identify a blossom B
- 2: create new node b and set $\bar{A}(b) \leftarrow \bigcup_{x \in B} \bar{A}(x)$
- 3: label *b* even and add to *list*
- 4: update $\bar{A}(j) \leftarrow \bar{A}(j) \cup \{b\}$ for each $j \in \bar{A}(b)$
- 5: form a circular double linked list of nodes in B
- 6: delete nodes in *B* from the graph

Get all nodes of the blossom.

Time: $\mathcal{O}(m)$



- 1: trace pred-indices of i and j to identify a blossom B
- 2: create new node *b* and set $\bar{A}(b) \leftarrow \bigcup_{x \in B} \bar{A}(x)$
- 3: label *b* even and add to *list*
- 4: update $\bar{A}(j) \leftarrow \bar{A}(j) \cup \{b\}$ for each $j \in \bar{A}(b)$
- 5: form a circular double linked list of nodes in B
- 6: delete nodes in *B* from the graph

Identify all neighbours of *b*.

Time: $\mathcal{O}(m)$ (how?)



- 1: trace pred-indices of i and j to identify a blossom B
- 2: create new node b and set $\bar{A}(b) \leftarrow \bigcup_{x \in B} \bar{A}(x)$
- 3: label *b* even and add to *list*
- 4: update $\bar{A}(j) \leftarrow \bar{A}(j) \cup \{b\}$ for each $j \in \bar{A}(b)$
- 5: form a circular double linked list of nodes in B
- 6: delete nodes in *B* from the graph

b will be an even node, and it has unexamined neighbours.



- 1: trace pred-indices of i and j to identify a blossom B
- 2: create new node b and set $\bar{A}(b) \leftarrow \bigcup_{x \in B} \bar{A}(x)$
- 3: label *b* even and add to *list*
- 4: update $\bar{A}(j) \leftarrow \bar{A}(j) \cup \{b\}$ for each $j \in \bar{A}(b)$
- 5: form a circular double linked list of nodes in B
- 6: delete nodes in *B* from the graph

Every node that was adjacent to a node in *B* is now adjacent to *b*



- 1: trace pred-indices of i and j to identify a blossom B
- 2: create new node b and set $\bar{A}(b) \leftarrow \bigcup_{x \in B} \bar{A}(x)$
- 3: label *b* even and add to *list*
- 4: update $\bar{A}(j) \leftarrow \bar{A}(j) \cup \{b\}$ for each $j \in \bar{A}(b)$
- 5: form a circular double linked list of nodes in B
- 6: delete nodes in *B* from the graph

Only for making a blossom expansion easier.



- 1: trace pred-indices of i and j to identify a blossom B
- 2: create new node b and set $\bar{A}(b) \leftarrow \bigcup_{x \in B} \bar{A}(x)$
- 3: label *b* even and add to *list*
- 4: update $\bar{A}(j) \leftarrow \bar{A}(j) \cup \{b\}$ for each $j \in \bar{A}(b)$
- 5: form a circular double linked list of nodes in B

6: delete nodes in *B* from the graph

Only delete links from nodes not in *B* to *B*.

When expanding the blossom again we can recreate these links in time $\mathcal{O}(m)$.



- A contraction operation can be performed in time O(m).
 Note, that any graph created will have at most m edges.
- The time between two contraction-operation is basically a BFS/DFS on a graph. Hence takes time O(m).
- There are at most n contractions as each contraction reduces the number of vertices.
- The expansion can trivially be done in the same time as needed for all contractions.
- An augmentation requires time $\mathcal{O}(n)$. There are at most n of them.
- In total the running time is at most

$$n \cdot (\mathcal{O}(mn) + \mathcal{O}(n)) = \mathcal{O}(mn^2)$$
.

- A contraction operation can be performed in time O(m).
 Note, that any graph created will have at most m edges.
- The time between two contraction-operation is basically a BFS/DFS on a graph. Hence takes time O(m).
- There are at most n contractions as each contraction reduces the number of vertices.
- The expansion can trivially be done in the same time as needed for all contractions.
- An augmentation requires time $\mathcal{O}(n)$. There are at most n of them.
- In total the running time is at most

$$n \cdot (\mathcal{O}(mn) + \mathcal{O}(n)) = \mathcal{O}(mn^2)$$
.

- A contraction operation can be performed in time O(m).
 Note, that any graph created will have at most m edges.
- ► The time between two contraction-operation is basically a BFS/DFS on a graph. Hence takes time O(m).
- There are at most n contractions as each contraction reduces the number of vertices.
- The expansion can trivially be done in the same time as needed for all contractions.
- An augmentation requires time $\mathcal{O}(n)$. There are at most n of them.
- In total the running time is at most

$$n \cdot (\mathcal{O}(mn) + \mathcal{O}(n)) = \mathcal{O}(mn^2)$$
.

- A contraction operation can be performed in time O(m).
 Note, that any graph created will have at most m edges.
- The time between two contraction-operation is basically a BFS/DFS on a graph. Hence takes time O(m).
- There are at most n contractions as each contraction reduces the number of vertices.
- The expansion can trivially be done in the same time as needed for all contractions.
- ► An augmentation requires time O(n). There are at most n of them.
- In total the running time is at most

$$n \cdot (\mathcal{O}(mn) + \mathcal{O}(n)) = \mathcal{O}(mn^2)$$
.

- A contraction operation can be performed in time O(m).
 Note, that any graph created will have at most m edges.
- ► The time between two contraction-operation is basically a BFS/DFS on a graph. Hence takes time O(m).
- There are at most n contractions as each contraction reduces the number of vertices.
- The expansion can trivially be done in the same time as needed for all contractions.
- ► An augmentation requires time O(n). There are at most n of them.
- In total the running time is at most

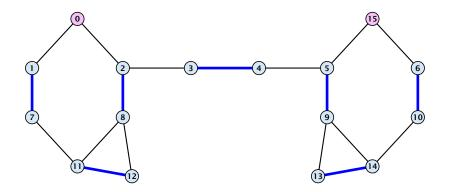
 $n \cdot (\mathcal{O}(mn) + \mathcal{O}(n)) = \mathcal{O}(mn^2)$



21 Maximum Matching in General Graphs

- A contraction operation can be performed in time O(m).
 Note, that any graph created will have at most m edges.
- ► The time between two contraction-operation is basically a BFS/DFS on a graph. Hence takes time O(m).
- There are at most n contractions as each contraction reduces the number of vertices.
- The expansion can trivially be done in the same time as needed for all contractions.
- An augmentation requires time $\mathcal{O}(n)$. There are at most n of them.
- In total the running time is at most

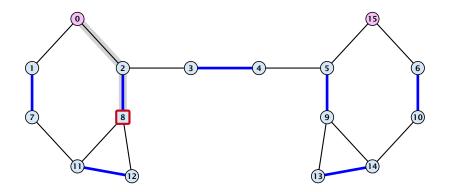
$$n \cdot (\mathcal{O}(mn) + \mathcal{O}(n)) = \mathcal{O}(mn^2)$$
 .





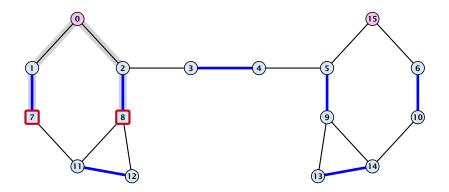
21 Maximum Matching in General Graphs

▲ □ ► ▲ ≥ ► ▲ ≥ ► 609/609



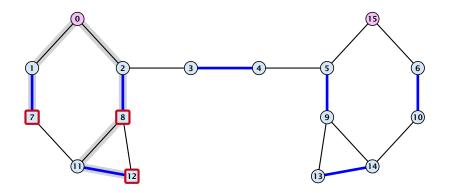


21 Maximum Matching in General Graphs



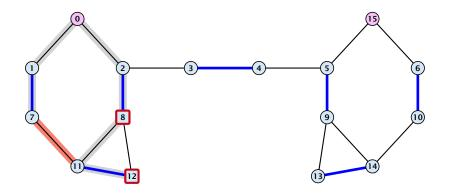


21 Maximum Matching in General Graphs





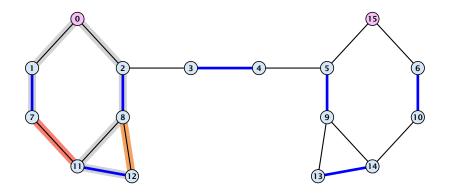
21 Maximum Matching in General Graphs





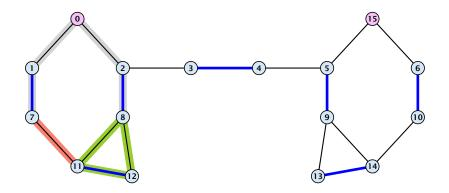
21 Maximum Matching in General Graphs

◆ @ ▶ ◆ 臣 ▶ ◆ 臣 ▶ 609/609





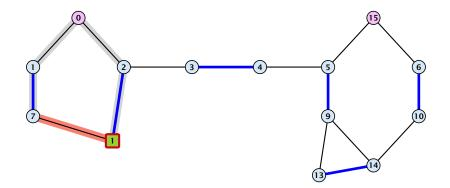
21 Maximum Matching in General Graphs





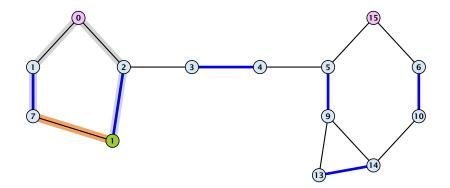
21 Maximum Matching in General Graphs

◆ @ ▶ ◆ 臣 ▶ ◆ 臣 ▶ 609/609



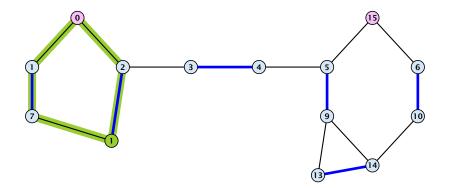


21 Maximum Matching in General Graphs



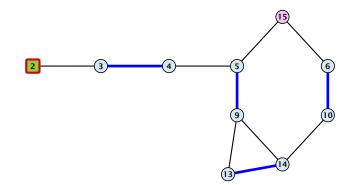


21 Maximum Matching in General Graphs



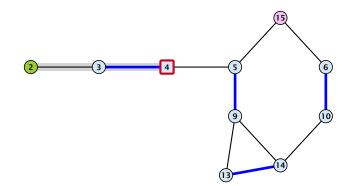


21 Maximum Matching in General Graphs



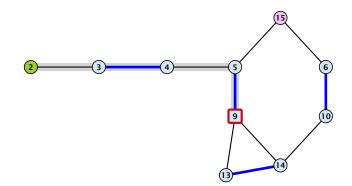


21 Maximum Matching in General Graphs



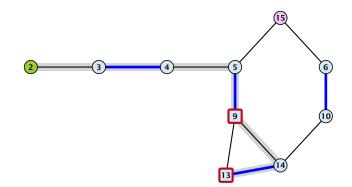


21 Maximum Matching in General Graphs



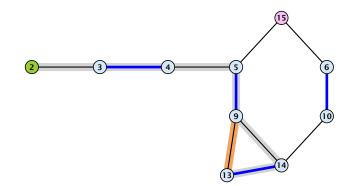


21 Maximum Matching in General Graphs



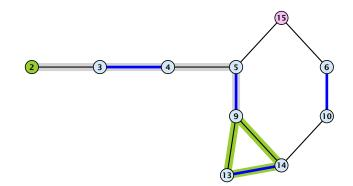


21 Maximum Matching in General Graphs



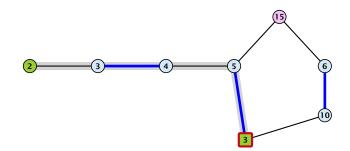


21 Maximum Matching in General Graphs





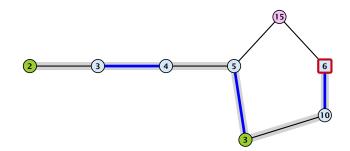
21 Maximum Matching in General Graphs





21 Maximum Matching in General Graphs

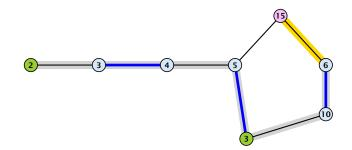
▲ ● ▶ < ■ ▶
 609/609





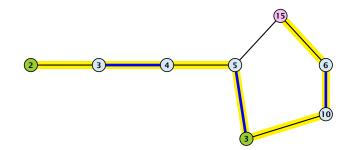
21 Maximum Matching in General Graphs

▲ ● ▶ < ■ ▶
 609/609



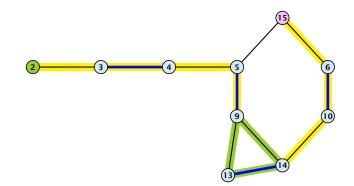


21 Maximum Matching in General Graphs



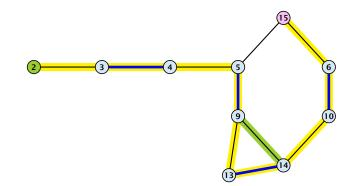


21 Maximum Matching in General Graphs



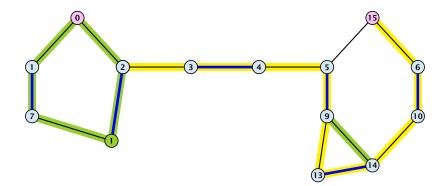


21 Maximum Matching in General Graphs



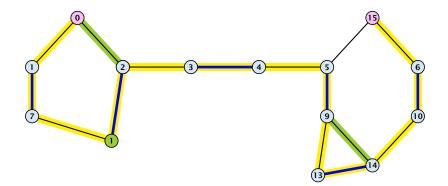


21 Maximum Matching in General Graphs





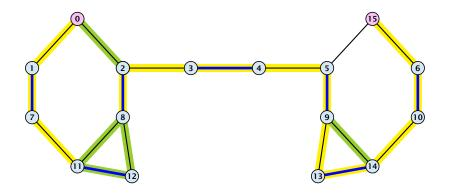
21 Maximum Matching in General Graphs





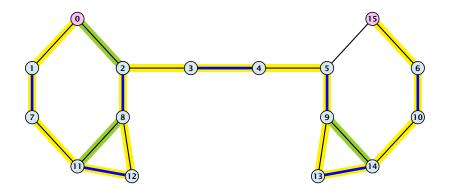
21 Maximum Matching in General Graphs

◆ 個 ト ◆ 臣 ト ◆ 臣 ト 609/609






21 Maximum Matching in General Graphs





21 Maximum Matching in General Graphs





21 Maximum Matching in General Graphs