Amortized Analysis

Definition 1

A data structure with operations $op_1(), ..., op_k()$ has amortized running times t_1, \ldots, t_k for these operations if the following holds.

Suppose you are given a sequence of operations (starting with an empty data-structure) that operate on at most n elements, and let k_i denote the number of occurrences of op_i() within this sequence. Then the actual running time must be at most $\sum_{i} k_{i} \cdot t_{i}(n)$.

||||||||© Ernst Mayr, Harald Räcke

338

Example: Stack

Stack

- ► S. push()
- ► S. pop()
- \triangleright S. multipop(k): removes k items from the stack. If the stack currently contains less than k items it empties the stack.
- ▶ The user has to ensure that pop and multipop do not generate an underflow.

Actual cost:

- **S. push()**: cost 1.
- ► S. pop(): cost 1.
- S. multipop(k): cost min{size, k} = k.

Potential Method

Introduce a potential for the data structure.

- $\Phi(D_i)$ is the potential after the *i*-th operation.
- Amortized cost of the i-th operation is

$$\hat{c}_i = c_i + \Phi(D_i) - \Phi(D_{i-1})$$
.

▶ Show that $\Phi(D_i) \ge \Phi(D_0)$.

Then

$$\sum_{i=1}^{k} c_i \le \sum_{i=1}^{k} c_i + \Phi(D_k) - \Phi(D_0) = \sum_{i=1}^{k} \hat{c}_i$$

This means the amortized costs can be used to derive a bound on the total cost.

EADS © Ernst Mayr, Harald Räcke

8.3 Fibonacci Heaps

339

Example: Stack

Use potential function $\Phi(S)$ = number of elements on the stack.

Amortized cost:

пп EADS

© Ernst Mayr, Harald Räcke

► S. push(): cost

$$\hat{C}_{push} = C_{push} + \Delta \Phi = 1 + 1 \le 2$$
 . Note that the analysis

becomes wrong if pop() or multipop() are called on an empty stack.

► S. pop(): cost

$$\hat{C}_{\text{pop}} = C_{\text{pop}} + \Delta \Phi = 1 - 1 \le 0 .$$

 \triangleright S. multipop(k): cost

$$\hat{C}_{mp} = C_{mp} + \Delta \Phi = \min\{\text{size}, k\} - \min\{\text{size}, k\} \le 0$$
.

340

Example: Binary Counter

Incrementing a binary counter:

Consider a computational model where each bit-operation costs one time-unit.

Incrementing an n-bit binary counter may require to examine *n*-bits, and maybe change them.

Actual cost:

- ► Changing bit from 0 to 1: cost 1.
- ▶ Changing bit from 1 to 0: cost 1.
- ▶ Increment: cost is k + 1, where k is the number of consecutive ones in the least significant bit-positions (e.g., 001101 has k = 1).



© Ernst Mayr, Harald Räcke

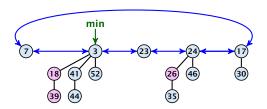
8.3 Fibonacci Heaps

342

8.3 Fibonacci Heaps

Collection of trees that fulfill the heap property.

Structure is much more relaxed than binomial heaps.



Example: Binary Counter

Choose potential function $\Phi(x) = k$, where k denotes the number of ones in the binary representation of x.

Amortized cost:

► Changing bit from 0 to 1:

$$\hat{C}_{0\to 1} = C_{0\to 1} + \Delta \Phi = 1 + 1 \le 2$$
.

Changing bit from 1 to 0:

$$\hat{C}_{1\to 0} = C_{1\to 0} + \Delta \Phi = 1 - 1 \le 0 .$$

▶ Increment: Let k denotes the number of consecutive ones in the least significant bit-positions. An increment involves k $(1 \rightarrow 0)$ -operations, and one $(0 \rightarrow 1)$ -operation.

Hence, the amortized cost is $k\hat{C}_{1\rightarrow 0} + \hat{C}_{0\rightarrow 1} \leq 2$.



8.3 Fibonacci Heaps

343

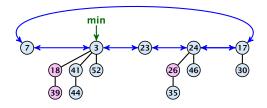
8.3 Fibonacci Heaps

Additional implementation details:

- Every node x stores its degree in a field x. degree. Note that this can be updated in constant time when adding a child to χ .
- Every node stores a boolean value x. marked that specifies whether x is marked or not.

The potential function:

- \blacktriangleright t(S) denotes the number of trees in the heap.
- \rightarrow m(S) denotes the number of marked nodes.
- ▶ We use the potential function $\Phi(S) = t(S) + 2m(S)$.



The potential is $\Phi(S) = 5 + 2 \cdot 3 = 11$.

© Ernst Mayr, Harald Räcke

8.3 Fibonacci Heaps

346

8.3 Fibonacci Heaps

S. minimum()

- Access through the min-pointer.
- ightharpoonup Actual cost $\mathcal{O}(1)$.
- ▶ No change in potential.
- ightharpoonup Amortized cost $\mathcal{O}(1)$.

8.3 Fibonacci Heaps

We assume that one unit of potential can pay for a constant amount of work, where the constant is chosen "big enough" (to take care of the constants that occur).

To make this more explicit we use c to denote the amount of work that a unit of potential can pay for.

EADS © Ernst Mayr, Harald Räcke

EADS

8.3 Fibonacci Heaps

347

• In the figure below the dashed edges are

• The minimum of the left heap becomes

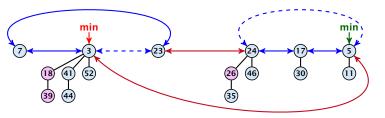
the new minimum of the merged heap.

replaced by red edges.

8.3 Fibonacci Heaps

S. merge(S')

- Merge the root lists.
- Adjust the min-pointer



Running time:

- Actual cost $\mathcal{O}(1)$.
- ▶ No change in potential.
- ▶ Hence, amortized cost is $\mathcal{O}(1)$.

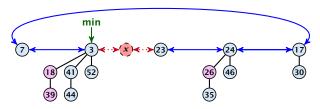
© Ernst Mayr, Harald Räcke

8.3 Fibonacci Heaps

x is inserted next to the min-pointer as this is our entry point into the root-list.

S. insert(x)

- \triangleright Create a new tree containing x.
- ▶ Insert x into the root-list.
- ▶ Update min-pointer, if necessary.



Running time:

- Actual cost $\mathcal{O}(1)$.
- \triangleright Change in potential is +1.
- ▶ Amortized cost is c + O(1) = O(1).

EADS © Ernst Mayr, Harald Räcke

8.3 Fibonacci Heaps

350

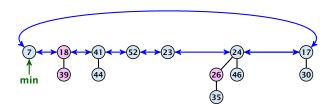
351

8.3 Fibonacci Heaps

 $D(\min)$ is the number of children of the node that stores the minimum.

S. delete-min(x)

- ▶ Delete minimum; add child-trees to heap; time: $D(\min) \cdot \mathcal{O}(1)$.
- ▶ Update min-pointer; time: $(t + D(\min)) \cdot \mathcal{O}(1)$.



▶ Consolidate root-list so that no roots have the same degree. Time $t \cdot \mathcal{O}(1)$ (see next slide).

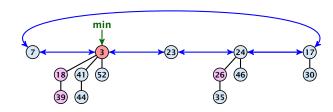
EADS OErnst Mayr, Harald Räcke

8.3 Fibonacci Heaps

 $D(\min)$ is the number of children of the node that stores the minimum.

S. delete-min(x)

- Delete minimum; add child-trees to heap; time: $D(\min) \cdot \mathcal{O}(1)$.
- ▶ Update min-pointer; time: $(t + D(\min)) \cdot \mathcal{O}(1)$.



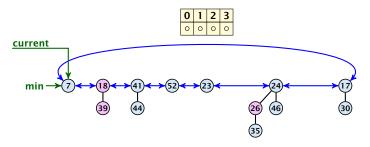
EADS © Ernst Mayr, Harald Räcke

8.3 Fibonacci Heaps

351

8.3 Fibonacci Heaps

Consolidate:



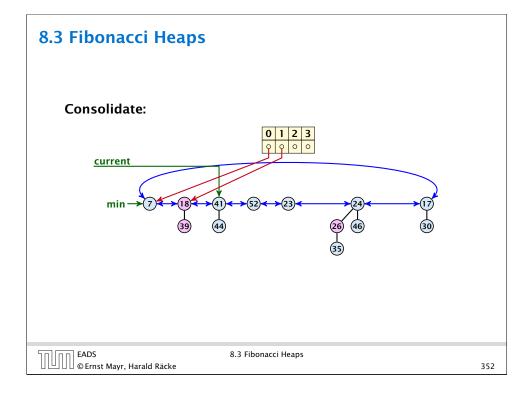
During the consolidation we traverse the root list. Whenever we discover two trees that have the same degree we merge these trees. In order to efficiently check whether two trees have the same degree, we use an array that contains for every degree value d a pointer to a tree left of the current pointer whose root has degree d (if such a tree exist).

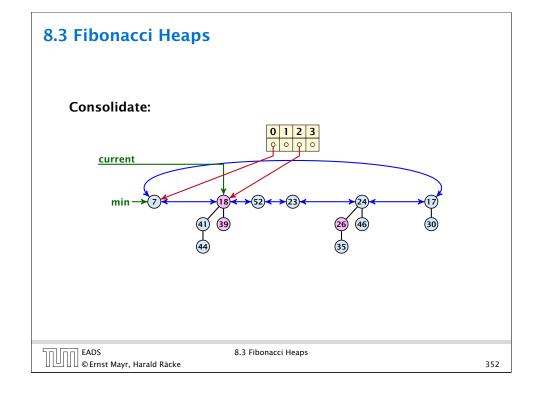
EADS

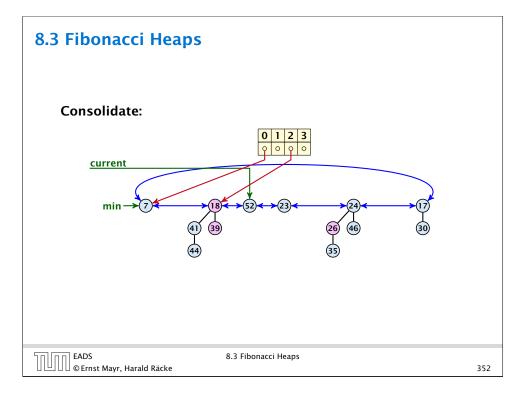
8.3 Fibonacci Heaps

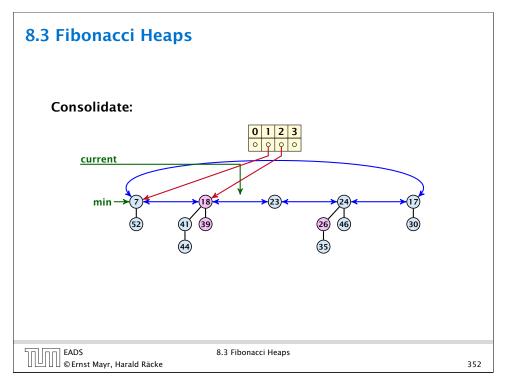
© Ernst Mayr, Harald Räcke

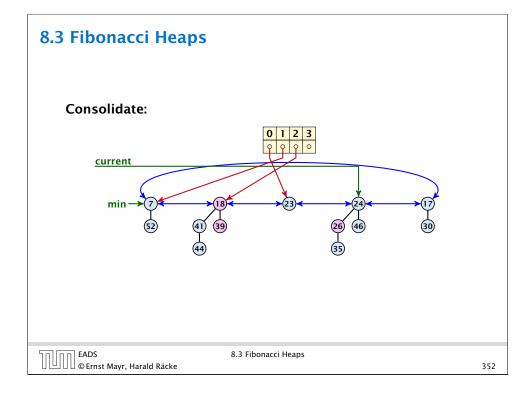
352

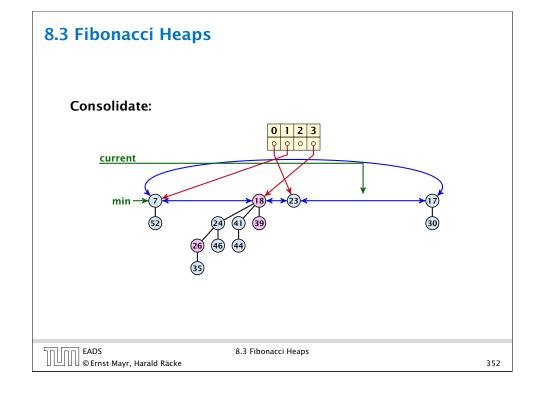


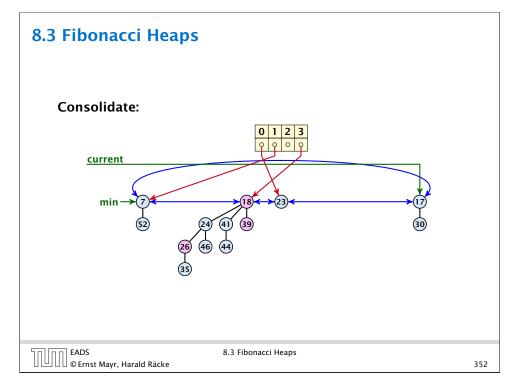


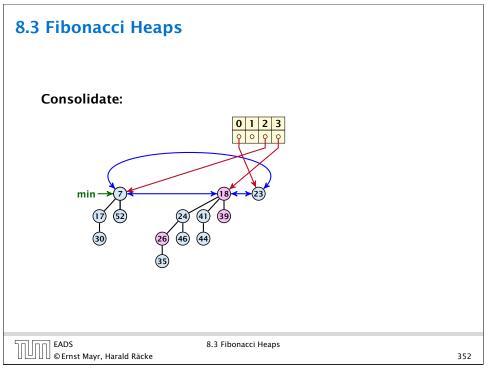












t and t' denote the number of trees before and after the delete-min() operation, respectively. ${}^{l}_{i}D_{n}$ is an upper bound on the degree (i.e., number of children) of a tree node.

Actual cost for delete-min()

- ightharpoonup At most $D_n + t$ elements in root-list before consolidate.
- Actual cost for a delete-min is at most $\mathcal{O}(1) \cdot (D_n + t)$. Hence, there exists c_1 s.t. actual cost is at most $c_1 \cdot (D_n + t)$.

Amortized cost for delete-min()

- $t' \leq D_n + 1$ as degrees are different after consolidating.
- ► Therefore $\Delta \Phi \leq D_n + 1 t$;
- We can pay $\mathbf{c} \cdot (t D_n 1)$ from the potential decrease.
- ► The amortized cost is

$$c_1 \cdot (D_n + t) - c \cdot (t - D_n - 1)$$

$$\leq (c_1 + c)D_n + (c_1 - c)t + c \leq 2c(D_n + 1) \leq \mathcal{O}(D_n)$$
for $c \geq c_1$.

EADS

© Ernst Mayr, Harald Räcke

8.3 Fibonacci Heaps

353

355

If the input trees of the consolidation procedure are binomial trees (for example only singleton vertices) then the output will be a set of distinct binomial trees, and, hence, the Fibonacci heap will be (more or less) a Binomial heap right after the consolidation.

If we do not have delete or decrease-key operations then $D_n \leq \log n$.

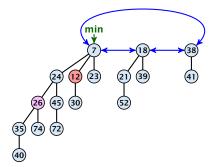
© Ernst Mayr, Harald Räcke

8.3 Fibonacci Heaps

8.3 Fibonacci Heaps

354

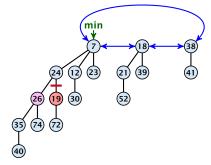
Fibonacci Heaps: decrease-key(handle h, v)



Case 1: decrease-key does not violate heap-property

 \blacktriangleright Just decrease the key-value of element referenced by h. Nothing else to do.

Fibonacci Heaps: decrease-key(handle h, v)



Case 2: heap-property is violated, but parent is not marked

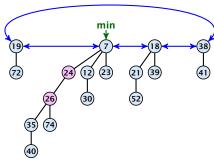
- Decrease key-value of element x reference by h.
- If the heap-property is violated, cut the parent edge of x, and make *x* into a root.
- Adjust min-pointers, if necessary.
- \blacktriangleright Mark the (previous) parent of x (unless it's a root).

EADS 🛮 🖟 © Ernst Mayr, Harald Räcke 8.3 Fibonacci Heaps

∐∐∐ © Ernst Mayr, Harald Räcke

8.3 Fibonacci Heaps

Fibonacci Heaps: decrease-key(handle h, v)



Case 2: heap-property is violated, but parent is not marked

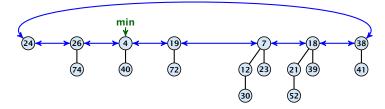
- \blacktriangleright Decrease key-value of element x reference by h.
- If the heap-property is violated, cut the parent edge of x, and make x into a root.
- Adjust min-pointers, if necessary.
- \blacktriangleright Mark the (previous) parent of x (unless it's a root).

© Ernst Mayr, Harald Räcke

8.3 Fibonacci Heaps

355

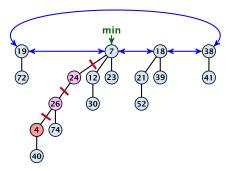
Fibonacci Heaps: decrease-key(handle h, v)



Case 3: heap-property is violated, and parent is marked

- \blacktriangleright Decrease key-value of element x reference by h.
- ▶ Cut the parent edge of x, and make x into a root.
- Adjust min-pointers, if necessary.
- ▶ Continue cutting the parent until you arrive at an unmarked node.

Fibonacci Heaps: decrease-key(handle h, v)



Case 3: heap-property is violated, and parent is marked

- Decrease key-value of element x reference by h.
- Cut the parent edge of x, and make x into a root.
- Adjust min-pointers, if necessary.
- Continue cutting the parent until you arrive at an unmarked node.

пп EADS EADS © Ernst Mayr, Harald Räcke

8.3 Fibonacci Heaps

355

Fibonacci Heaps: decrease-key(handle h, v)

Case 3: heap-property is violated, and parent is marked

- Decrease key-value of element x reference by h.
- Cut the parent edge of x, and make x into a root.
- Adjust min-pointers, if necessary.

Execute the following:

 $p \leftarrow parent[x];$ while (p is marked)

 $pp \leftarrow parent[p];$

cut of p; make it into a root; unmark it;

 $p \leftarrow pp$;

if p is unmarked and not a root mark it;

Marking a node can be viewed as a first step towards becoming a

root. The first time x loses a child

! it is marked; the second time it loses a child it is made into a root.

Fibonacci Heaps: decrease-key(handle h, v)

Actual cost:

- Constant cost for decreasing the value.
- ightharpoonup Constant cost for each of ℓ cuts.
- ▶ Hence, cost is at most $c_2 \cdot (\ell + 1)$, for some constant c_2 .

Amortized cost:

- $t' = t + \ell$, as every cut creates one new root.
- $m' \le m (\ell 1) + 1 = m \ell + 2$, since all but the first cut unmarks a node; the last cut may mark a node.
- $\Delta \Phi \le \ell + 2(-\ell + 2) = 4 \ell$
- Amortized cost is at most

$$c_2(\ell+1)+c(4-\ell) \leq (c_2-c)\ell+4c+c_2=\mathcal{O}(1)$$
, m and m' : number of if $c \geq c_2$.

EADS

© Ernst Mayr, Harald Räcke

8.3 Fibonacci Heaps

357

359

t and t': number of trees before and after

marked nodes before

and after operation.

operation.

Delete node

H. delete(x):

- decrease value of x to $-\infty$.
- delete-min.

Amortized cost: $\mathcal{O}(D_n)$

- \triangleright $\mathcal{O}(1)$ for decrease-key.
- \triangleright $\mathcal{O}(Dn)$ for delete-min.

пп EADS EADS © Ernst Mayr, Harald Räcke 8.3 Fibonacci Heaps

358

8.3 Fibonacci Heaps

Lemma 2

Let x be a node with degree k and let y_1, \ldots, y_k denote the children of x in the order that they were linked to x. Then

$$degree(y_i) \ge \begin{cases} 0 & if i = 1\\ i - 2 & if i > 1 \end{cases}$$

The marking process is very important for the proof of this lemma. It ensures that a node can have lost at most one child since the last time it became a non-root node. When losing a first child the node gets marked: when losing the second child it is cut from the parent and made into a root.

8.3 Fibonacci Heaps

Proof

- When y_i was linked to x, at least y_1, \dots, y_{i-1} were already linked to x.
- ▶ Hence, at this time degree(x) $\geq i 1$, and therefore also $degree(y_i) \ge i - 1$ as the algorithm links nodes of equal degree only.
- \triangleright Since, then y_i has lost at most one child.
- ▶ Therefore, degree(γ_i) ≥ i 2.

- \blacktriangleright Let s_k be the minimum possible size of a sub-tree rooted at a node of degree k that can occur in a Fibonacci heap.
- \triangleright s_k monotonically increases with k
- $s_0 = 1$ and $s_1 = 2.$

Let x be a degree k node of size s_k and let y_1, \ldots, y_k be its children.

$$s_k = 2 + \sum_{i=2}^k \operatorname{size}(y_i)$$

$$\geq 2 + \sum_{i=2}^k s_{i-2}$$

$$= 2 + \sum_{i=0}^{k-2} s_i$$



© Ernst Mayr, Harald Räcke

8.3 Fibonacci Heaps

361

8.3 Fibonacci Heaps

Definition 3

Consider the following non-standard Fibonacci type sequence:

$$F_k = \begin{cases} 1 & \text{if } k = 0 \\ 2 & \text{if } k = 1 \\ F_{k-1} + F_{k-2} & \text{if } k \ge 2 \end{cases}$$

Facts:

- 1. $F_k \geq \phi^k$.
- **2.** For $k \ge 2$: $F_k = 2 + \sum_{i=0}^{k-2} F_i$.

The above facts can be easily proved by induction. From this it follows that $s_k \ge F_k \ge \phi^k$, which gives that the maximum degree in a Fibonacci heap is logarithmic.



8.3 Fibonacci Heaps

362